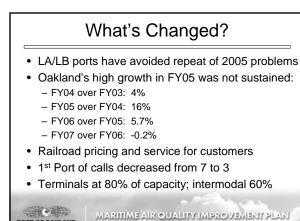
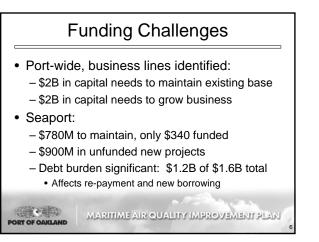
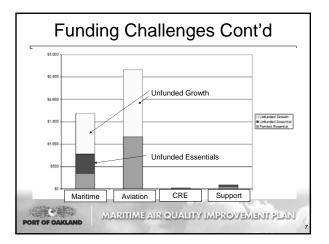


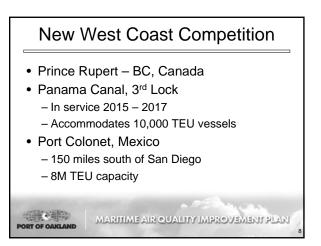
	LA/LB	SEA/TAC	OAK
FY07	11.1M	2.98M	1.72M
FY06	10.2M	2.97M	1.723M
% change FY07 vs. FY06	9%	0.3%	-0.14%
	Budgeted Lifts	Actual Lifts	
OIG FY07	250K	186K	

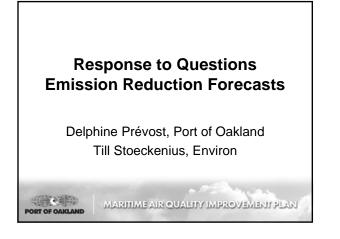


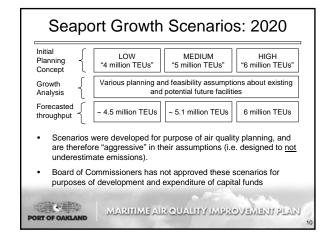
PORT OF OAKLAND

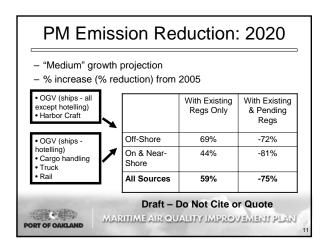







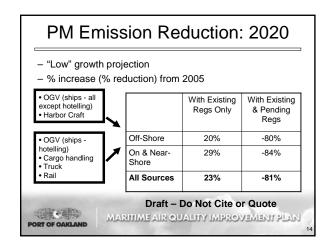









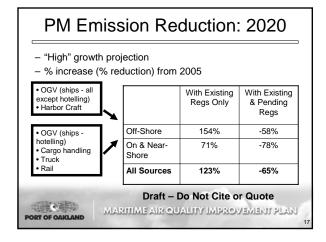
ROG CO NOx SO2	
	PM
2012 Existing Regs 5% 27% 9% 23% Only	14%
Existing & -3% 21% 2% -92% Likely Regs	-73%
2020 Existing Regs 39% 88% 46% 89% Only	59%
Existing & 19% 73% 8% -90% Likely Regs	-75%



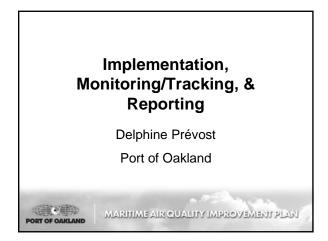
PM Emi	ssion Re	duction:	2012
 – "Low" growth p – % increase (% 	•	2005	
• OGV (ships - all except hotelling) • Harbor Craft		With Existing Regs Only	With Existing & Pending Regs
	Off-Shore	-1%	-80%
OGV (ships - hotelling) Cargo handling	► On & Near- Shore	2%	-70%
• Truck • Rail	All Sources	0%	-76%
-	Draft -	Do Not Cite o	r Quote
CORT OF OAKLAND	LARITIME AIR QU	JALITY IMPRON	MALS INSEMEN


	w" growth pr ncrease (% r		n) from 2	005		
		ROG	СО	NOx	SO2	PM
2012	Existing Regs Only	-7%	17%	-3%	9%	0%
	Existing & Likely Regs	-14%	11%	-9%	-93%	-76%
2020 Existing Regs Only	9%	60%	15%	48%	23%	
	Existing & Likely Regs	-8%	47%	-18%	-92%	-81%
-	and the second			-	e or Qu	



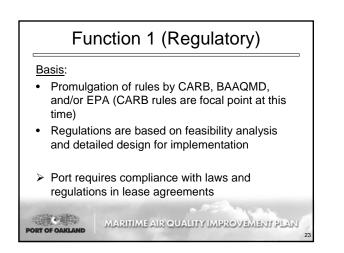



	gh" growth p ncrease (%	,		005		
		ROG	со	NOx	SO2	PM
2012	Existing Regs Only	36%	57%	40%	61%	48%
	Existing & Likely Regs	26%	49%	31%	-90%	-66%
2020	Existing Regs Only	92%	137%	100%	161%	123%
	Existing & Likely Regs	66%	120%	52%	-87%	-65%

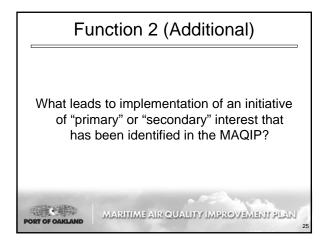













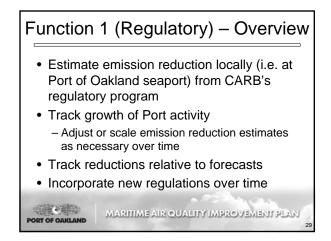





MARITIME AIR QUALITY IMPROVEMENT PLAN

PORT OF OAKLAN

Monitoring and Tracking MARITIME AIR QUALITY IMPROVEMENT PLAN ORT OF OAKLAN





Function 1 (Regulatory) – Enforcement Work with tenants if non-compliance is identified and take appropriate next steps as necessary, including contacting regulatory agency Ultimate enforcement authority lies with agency that promulgated the regulation or other designated agency

MARITIME AIR QUALITY IMPROVEMENT PLAN

ORT OF OAKLA

Function 2 (Additional) Overlap with Function 1 Develop estimates of and monitor relative to expected benefits Port to monitor and document its actions Tenants to monitor and report to Port every 1 to 3 years on additional actions taken Communicate with tenants & partners regularly In case of agency partnership, monitoring & tracking may be shared responsibility

MARITIME AIR QUALITY IMPROVEMENT PLAN

ORT OF OAKLAN

